#### REITWAY GLOBAL PROPERTY FUND (MLT) (\$) **Retail Class**

#### MINIMUM DISCLOSURE DOCUMENT

#### 31 October 2023



Redefining Investment in Listed Property

# The Investment Opportunity

The Reitway Global Property Fund, which has been approved by the Malta Financial Services Authority, offers a seamless exposure to a portfolio of distribution-producing global real estate securities. The fund is a Malta domiciled, US dollar-denominated collective investment scheme investing in REITs and property-related securities. The fund is priced daily, and can be entered using USD, GBP and EUR.

While the securities are largely located in the developed markets of North America, Europe, Australia and Asia, the fund does not exclude exposure to developing economies where compelling investment opportunities present themselves.

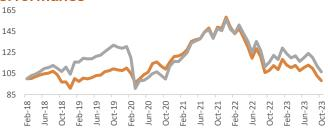
# **Fund Objectives**

The primary objective of the Fund is to provide investors with exposure to the listed global property market. The Fund will focus on selecting investments that have an ability to provide both high levels of income and long-term capital growth.

# Mandate Compliance

The fund remains within the reporting fund regime as at the date of this

### Performance



REITWAY GLOBAL - CLASS B1 - USD GPR 250 REIT NET TR INDEX - USD

# **Fund Facts**

Scheme Name:	Reitway Global Property Fund (MLT) SICAV plc						
Fund Domicile:	Malta						
Fund Administrator:	Prescient Fund Services (Ireland) Limited						
Fund Auditor:	Deloitte Audit Limited						
Custodian:	Sparkasse Bank (Malta)						
Investment Manager:	Reitway Global (Pty) Ltd						
Inception Date:	26 February 2018						
Fund Size (All Classes):	\$35.6 million						
NAV Price: Retail (Inception):	1.1386						
NAV Price: Retail (Month end):	1.1033						
Fund Units:	30 270 188.94						
Currency:	USD						
Minimum Investment:	\$ 10 000						
ISIN:	MT7000021325						
Subscription Frequency:	Daily						
Redemption Notice:	Daily before 12:00 (Guernsey)						
Redemption Frequency:	Daily						
Management Fee (Retail):	0.95% pa						
Performance Fee:	None						

Monthly Returns

		Jan	Feb	Mar	Apr	May	Jun	Jul	Aug	Sep	Oct	Nov	Dec	YTD
2022	Fund %	9.00	(4.66)	(2.07)	1.89	(4.41)	2.81	2.05	(2.90)	(6.34)	(4.45)			(9.62)
2023	Benchmark %	9.17	(4.24)	(3.21)	1.64	(4.31)	3.18	3.24	(3.20)	(6.62)	(5.01)			(9.99)
2022	Fund %	(6.00)	(4.21)	3.57	(5.66)	(6.34)	(8.43)	7.61	(6.00)	(12.51)	2.00	4.25	(3.43)	(31.42)
2022	Benchmark %	(6.18)	(2.75)	5.71	(5.21)	(5.14)	(8.14)	8.45	(6.23)	(12.26)	3.87	5.70	(3.22)	(24.48)
2021	Fund %	(0.89)	1.68	3.21	6.19	1.19	0.81	4.48	2.64	(6.15)	7.03	(0.66)	7.13	30.81
2021	Benchmark %	(0.03)	3.55	3.63	7.24	1.44	1.49	4.66	1.57	(5.57)	6.69	(1.36)	7.60	34.62
2020	Fund %	2.15	(4.59)	(8.45)	3.77	3.97	2.43	7.64	1.32	(3.38)	(2.58)	6.08	4.59	12.30
2020	Benchmark %	1.25	(8.23)	(24.22)	8.01	0.41	2.72	3.75	1.58	(3.24)	(3.33)	12.38	3.84	(9.75)
2019	Fund %	10.06	(2.63)	3.14	(0.64)	1.21	1.87	0.30	3.25	0.90	1.63	(0.93)	(0.53)	18.50
2019	Benchmark %	11.05	(0.03)	3.19	(0.59)	0.10	1.92	0.97	2.69	2.42	2.43	(1.43)	(0.79)	23.59
2018	Fund %	-	-	0.06	1.84	1.55	1.09	0.60	1.85	(3.13)	(6.82)	0.23	(6.21)	(9.05)
	Benchmark %	-	-	2.82	1.53	2.19	2.83	0.86	1.81	(2.47)	(2.76)	3.88	(6.04)	4.28

<sup>\*</sup>Past performance is not a reliable indicator of future performance. Performance is net of fees, before taxes, including imputation credits.

# Risks

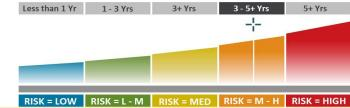
All investments carry risk. Different strategies may carry different levels of risk depending on the assets that make up the strategy. Assets with the highest long-term returns may also carry the highest level of short-term risk.

Neither returns nor the money you invest in the Fund is guaranteed. Where foreign securities are included in the Fund there may be additional risks such as potential constraints on liquidity and repatriation of funds, macroeconomic risk, political risk, foreign exchange risk, tax risk, settlement risk as well as potential limitations on the availability of market information. Certain investments including those involving futures, options,

equity swaps, and other derivatives may give rise to substantial risk and might not be suitable for all investors.

Medium Risk/Medium - High Risk (Property Funds)

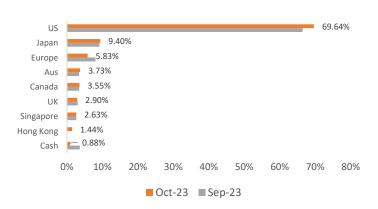
- •This Fund carries exposure to mainly property securities.
  •Property by nature is a moderate risk/moderate high risk investment
  •Where the asset allocation contained in this MDD reflects offshore exposure, the Fund is exposed to currency risks
- •The Fund is exposed to interest rate risks and is sensitive to inflation and interest rate
- cycles.
  •The Fund is suitable for medium term investment horizons.



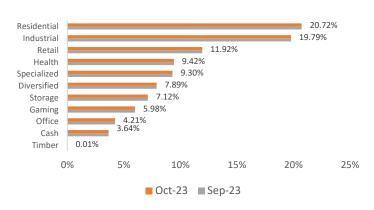


Redefining Investment in Listed Property

# **Geographic/Currency Diversification**



# **Property Sector Diversification**



# **Top 10 Holdings**

Share	Exchange
Avalon Bay Communities	NYSE
Digital Realty Trust	NYSE
Invitation Homes	NYSE
iShares Japan REIT ETF	TSE
Prologis	NYSE
Public Storage	NYSE
Simon Property Group	NYSE
Ventas	NYSE
Vici Properties	NYSE
Welltower Inc	NYSE

#### **Fund Contact Details**

#### Administrator | Registry enquiries:

Prescient Fund Services (Ireland) Limited 49 Mount Street Upper, Dublin 2 Ireland

Phone: +353 1 676 6959 Email: TA@prescient.ie www.prescient.ie **Custodian:** 

Sparkasse Bank Malta p.l.c 101 Townsquare, Ix-Xatt ta' Qui-si-Sana Sliema SLM3112, Malta

Phone: +356 2133 5705

Email: info@sparkasse-bank-malta.com www.sparkasse-bank-malta.com

# Investment Manager | Investor relations | SA Representative Office

1st Floor, Crystal Towers, Cnr of Century Boulevard and Rialto Rd, Century City, Cape Town, South Africa, 7441

Phone: +27 21 551 3688 Email: info@reitwayglobal.com www.reitwayglobal.com

DISCLAIMER: This minimum disclosure document has been prepared to provide you with general information only. In preparing this document, we did not take into account the investment objectives, financial situation or particular needs of any particular person. It is not intended to take the place of professional advice and you should not take action on specific issues in reliance on this information. Neither Reitway Global Property Fund (MLT) SICAV plc nor any of its related parties, their employees or directors, provide any warranty of accuracy or reliability in reliation to such information or accepts any liability to any person who relies on it. Past performance should not be taken as an indicator of future performance. You should consider the Offering Memorandum ("OM") before making a decision about whether to invest in this product. The OM can be obtained from the website www.reitwayglobal.com, by calling +27 21 551 3688 or from your adviser.

Collective Investment Schemes are generally medium to long term investments. The value of participatory interests may go down as well as up. The investment manager does not provide any guarantee either with respect to the capital or the return of a Fund. Different classes of units apply to the Fund and are subject to different fees and charges. The fees and charges for each class are available in the Offering Memorandum. The investment manager has a right to close Funds to new investors in order to manage them more efficiently in accordance with their mandates. Commission and incentives may be paid and if so, will be included in overall costs. Income is re-invested on the re-investment date. Actual investment performance will differ based on the initial fees applicable, the actual investment date and the date of reinvestment of income. Dealing prices are calculated on a net asset value and auditor's fees, bank charges and trustee fees are levied against the Funds. The fund is traded at ruling prices. Performance is calculated for the Fund. The individual investor performance may differ as a result of initial fees, the actual investment date, the date of reinvestment and dividend withholding tax. Income distributions are included in the performance calculations prior to deduction of applicable taxes. Performance numbers and graphs are sourced from information provided by JTC Fund Solutions (Guernsey) Ltd. Performance figures are calculated on a NAV to NAV basis over all reporting periods. The investment performance is for illustrative purposes only. The investment performance is calculated actual initial fees and all ongoing fees into account. The reinvestment of income is calculated on the actual amount distributed per participatory interest by using the ex-dividend date NAV price of the applicable class of the Fund, irrespective of the actual reinvestment date. Prices are published on Bloomberg daily. The Reitway Global Property Fund is a professional investor fund that has been approved by the Malta Financial